

Modernizing Meetings: Delivering Intel Unite® App Authentication with RFID

INTEL UNITE® SOLUTION WHITE PAPER

June 2018

Revision 1.0

Document Number: 599309-1.0



Legal Disclaimers and Copyrights

All information provided here is subject to change without notice. Contact your Intel representative to obtain the latest Intel product specifications and roadmaps.

Intel technologies' features and benefits depend on system configuration and may require enabled hardware, software, or service activation. Performance varies depending on system configuration. No computer system can be absolutely secure. Check with your system manufacturer or retailer or learn more at intel.com.

You may not use or facilitate the use of this document in connection with any infringement or other legal analysis concerning Intel products described herein. You agree to grant Intel a non-exclusive, royalty-free license to any patent claim thereafter drafted which includes subject matter disclosed herein.

No license (express or implied, by estoppel or otherwise) to any intellectual property rights is granted by this document.

The products described may contain design defects or errors, known as *errata*, which may cause the product to deviate from published specifications. Current characterized errata are available on request.

Intel disclaims all express and implied warranties, including without limitation, the implied warranties of merchantability, fitness for a particular purpose, and non-infringement, as well as any warranty arising from course of performance, course of dealing, or usage in trade.

Intel does not control or audit third-party benchmark data or the web sites referenced in this document. You should visit the referenced web site and confirm whether referenced data are accurate.

Intel, the Intel logo, and Intel Unite are trademarks of Intel Corporation or its subsidiaries in the U.S. and/or other countries.

*Other names and brands may be claimed as the property of others.

© 2018 Intel Corporation. All rights reserved.



Contents

| 1 | Introduction | | | | |
|---------------|----------------------------|--|--|---|--|
| | 1.1 | Termir | nology | 5 | |
| | 1.2 | Reference Documents | | | |
| 2 | Busines | | enge | | |
| 3 | High-Level Solution Design | | | | |
| | 3.1 | Enviro | nment Setup | 9 | |
| | 3.2 | Develo | 9 | | |
| | 3.3 | | Badge Scan Client, Plugin, and Web Service Development | | |
| | | 3.3.1 | Badge Scan Client (Client) | | |
| | | 3.3.2 | Badge Scan Plugin (Hub) | | |
| | | 3.3.3 | Badge Scan Service (PIN Server) | | |
| 4 | Conclus | ion | | | |
| Figure Figure | | Intel U | Inite® Software Setup | 7 | |
| Figure 2. | | Flow Diagram for Seamless Intel Unite® App Authentication via RFID | | | |
| Figure 3. | | Enterprise Intel Unite® Solution Deployment | | | |
| Figure 4. | | Badge Scan Client Sequence Diagram | | | |
| Figure 5. | | Badge Scan Plugin Steps | | | |
| Figure 6. | | | Badge Scan Service to Start the Intel Unite App | | |
| Tab | | Cucin | Dauge Star Service to Start the Inter Sinte / pp | | |
| Table 1. | | Termir | nology | 5 | |
| Table 2 | | Poforo | ence Documents | 6 | |



Revision History

| Revision | Description | Date |
|----------|------------------|-----------|
| 1.0 | Initial Document | June 2018 |



1 Introduction

This whitepaper provides information about planning, developing, and deploying an alternative method for allowing the Intel Unite® client app to join a meeting session. This solution can be implemented and deployed into any corporate or learning institution that has implemented RFID identification to authenticate employees or individuals in the organization.

The Intel Unite® solution is a collaboration and wireless screen sharing software suite developed by Intel.

1.1 Terminology

Table 1. Terminology

| Term | Description | |
|-------------------|---|--|
| AD | Active Directory | |
| AD DS | Active Directory Domain Services | |
| Badge Information | 26-bit numerical or alphanumeric data stored on an RFID badge | |
| DNS | Domain Name Server | |
| EID | Electronic Identity Card. A user's Active Directory Account identifier. | |
| FQDN | Fully Qualified Domain Name | |
| GPIO | General Purpose Input Output | |
| НТТР | Hypertext Transfer Protocol | |
| HTTPS | Hypertext Transfer Protocol Secure | |
| IDE | Integrated Development Environment | |
| Intel Unite® | Screen sharing and collaboration software solution | |
| ЮТ | Internet of Things | |
| os | Operating System | |
| RFID | Radio-Frequency Identification | |
| SDK | Software Development Kit | |
| SID | Active Directory Security Identifier. The primary key for an Active Directory object. | |
| SSO | Single Sign-On | |
| TLS | Transport Layer Security | |



| Term | Description |
|-------|---|
| USB | Universal Serial Bus |
| URL | Uniform Resource Locator. Used to access a web service. |
| PIN | Personal Identification Number. A unique numeric code to authenticate users on the Intel Unite® app. |
| Token | A secret generated by client. It should be used only once and should expire periodically. This token provides exclusive read access to the web service. |

1.2 Reference Documents

Table 2. Reference Documents

| Document | Document No./Location |
|---|---|
| Intel Unite® Plugin Software Development Kit (SDK) | |
| Intel Unite® Solution Enterprise Deployment Guide | |
| Microsoft Active Directory Overview website | https://docs.microsoft.com/en- us/windows-server/identity/ad-ds/get- started/virtual-dc/active-directory- domain-services-overview |
| Intel Unite® App Plugin Software Developer Kit | https://downloadcenter.intel.com/download/25230/Intel-Unite-App-Plug-In-Software-Development-Kit |
| Remote Server Administration Tools (RSAT) for Windows* 10 | https://www.microsoft.com/en- sg/download/details.aspx?id=45520&751 be11f-ede8-5a0c-058c- 2ee190a24fa6=True |



2 Business Challenge

The Intel Unite® solution utilizes a six-digit PIN, which users must enter to authenticate and join a meeting or collaboration session (refer to <u>Figure 1</u>). Some organizations are interested in enhanced solutions which integrate with existing controls or provide the identity of the participant.

One way to provide these types of enhancements to the Intel Unite® solution is described in the next section. The solution described involves integrating an existing card-based access control (RFID) with the Intel Unite solution to allow users to authenticate and join a meeting session without having to enter the six-digit PIN.





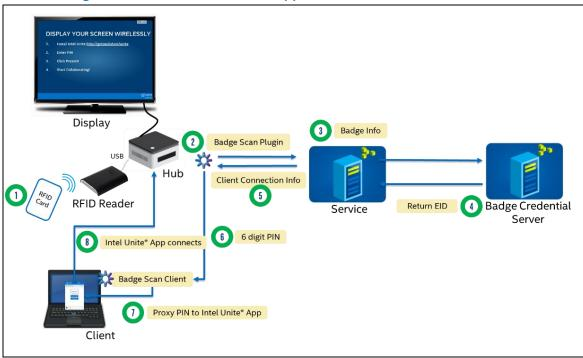
§



3 High-Level Solution Design

Before studying the solution design, let's assume the Intel Unite® solution is set up in an organization that shares the same enterprise network in all areas and has a unified card-based access control infrastructure, as shown in Figure 2.

Figure 2. Flow Diagram for Seamless Intel Unite® App Authentication via RFID



In this modern approach, an Intel Unite® app user walks into a meeting room and taps a valid employee RFID badge on an RFID reader connected to the hub (1).

The badge scan plugin (2) is a software runtime developed with the Intel Unite® SDK. It securely transmits the scanned badge information to the PIN server.

A service (3) picks up the badge information (a 26-bit unique badge identifier) and calls an API that exposes the employee ID (4) and retrieves the EID using Microsoft* Active Directory.

Note: The service is described in more detail in Section <u>3.3.3</u>.

The service forwards the client connection information (5) to the badge scan plugin, and the badge scan plugin forwards the six-digit PIN (6) to the Intel Unite® app via the badge scan client (7) running in the client.

Finally, the Intel Unite® app connects with the hub (8). The client is ready for screen sharing or participating in an existing meeting session.

Document Number: 599309-1.0

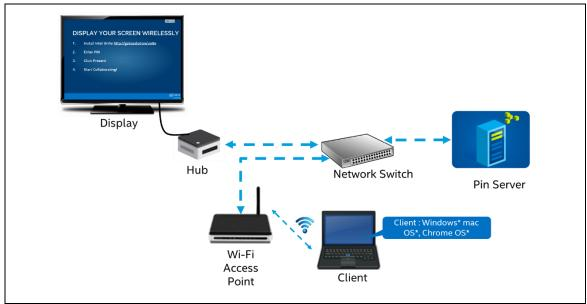


3.1 Environment Setup

A working solution for an enterprise network environment is shown in Figure 3 and requires the following components:

- Active Directory Domain Services (AD DS) to resolve computers and users' ID SIDs. The
 organization should have Microsoft* Active Directory established. To learn more about AD
 DS, visit the Microsoft Active Directory Configurations website (refer to <u>Table 2</u>).
- Conference rooms equipped with enterprise Intel Unite® software version 3.1 or later.
- Enterprise deployment of the Intel Unite® solution that includes:
 - A PIN server, which keeps track of hubs and clients, and periodically generates the sixdigit PIN for clients to join a meeting session.
 - A hub that displays the six-digit PINs received from the PIN server and wirelessly
 presents content received from meeting participants connected to the hub.
 - Clients that allow meeting participants to become presenters or remote viewers.
- A badge scanner peripheral attached to the hub via a standard interface, such as USB or serial port. Because the market offers a wide range of badge scanners (such as HID* Badge Scanner from OMNIKEY 5427), contact the hardware vendor for an appropriate solution.

Figure 3. Enterprise Intel Unite® Solution Deployment



3.2 Development Prerequisites

Software prerequisites and setup configuration required include:

- MS Visual Studio* 2015.
- The Intel Unite® App Plugin Software Developer Kit (refer to <u>Table 2</u>).
- The Remote Server Administration Tools (RSAT) for Windows* 10 (refer to <u>Table 2</u>).



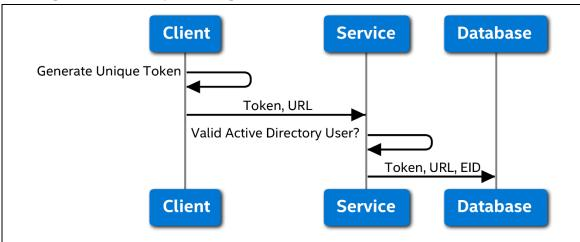
3.3 Badge Scan Client, Plugin, and Web Service Development

This section provides a high-level design for building and deploying a badge scan solution that is integrated with the Intel Unite® solution.

3.3.1 Badge Scan Client (Client)

The badge scan client is software that runs as a background service in the client PC where the Intel Unite® app is installed. This service scans incoming connections and automatically launches the Intel Unite® app if a valid token and PIN for Intel Unite® app is satisfied. Figure 4 shows how this process is accomplished.

Figure 4. Badge Scan Client Sequence Diagram



The following steps occur during a badge scan service check-in from the client:

1. A unique GUID (token) is generated and posted to a service running in the domain.

Note: The service is described in more detail in Section 3.3.3.

- 2. When the service returns a valid AD user, the service updates the database with a token hash, URL, and EID.
- 3. If any hub sends a valid token and PIN to the client, the client starts the Intel Unite® app and automatically join the meeting session with the PIN.

A developer could use pseudo-code to code the badge scan plugin service, as shown in the next two sections.

3.3.1.1 Periodic Check-In Unique GUID into Web Service Function

This function is an example of how to create a periodic check-in unique GUID in the web service:

```
while(true)
{
    // loop every 1 minute
    Guid = GenerateUniqueId;
    Checkin(Guid, webService.Url);
}
```



3.3.1.2 Token and PIN Validation before Joining a Meeting Session Function

This function is an example of how to execute token and PIN validation before joining a meeting session:

```
webService.OnConnect(token, pin)
{
    If (token.isValid())
    {
        Process.Start(unite.exe, pin);
    }
}
```

3.3.2 Badge Scan Plugin (Hub)

The developer needs to develop a plugin for the Intel Unite® app that runs on the hub. The plugin completes the badge scan, contacts the service, and triggers an Intel Unite® client to connect based on the badge scan action (refer to Figure 5).

When a badge is scanned, the following steps occur:

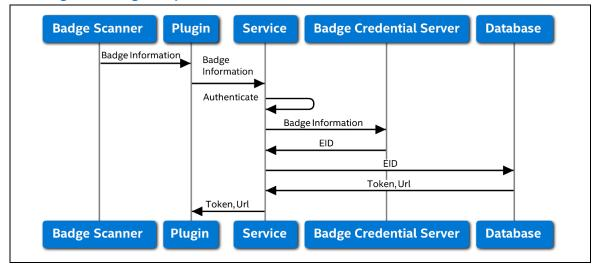
1. The plugin forwards the badge information to the service running on the domain to perform authentication and request the EID.

Note: The service is described in more detail in Section 3.3.3.

- 2. The EID received from the credential server is used by the service to request the token and URL from the database.
- 3. The database returns the previously stored token and URL to the plugin.
- 4. When the plugin receives the token and URL, it sends the token and PIN to the client PC. The client's badge scan service proxies the PIN received from the hub and starts the Intel Unite® app (refer to Figure 6).

Note: See the Intel Unite® App Plugin SDK for PIN retrieval methods (refer to Table 2).

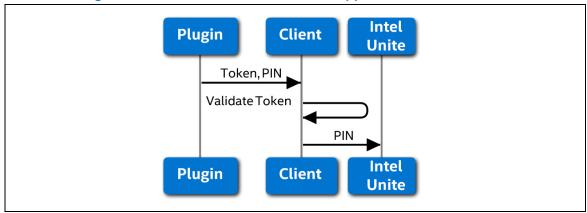
Figure 5. Badge Scan Plugin Steps



Modernizing Meetings: Delivering Intel Unite® App Authentication with RFID Intel® Unite Solution Whitepaper







3.3.3 Badge Scan Service (PIN Server)

The badge scan service acts as a directory service. It tracks all clients connected to the domain that have the badge scan client installed. The traffic for these connections are encrypted with Transport Layer Security (TLS) and are authenticated via Active Directory.

The requests made to this service are client check-in and client lookup.

For client check-in, the token and URL are used as a requisite before the EID is generated and stored into the database, as shown in the following pseudo-code:

```
OnClientCheckin(Token, URL)
{
    EID = AuthenticateClientWithActiveDirectory();
    StoreInDatabase (Token, URL, EID)
}
```

For client lookup, the service uses the badge information received from the hub. It uses the information to search for the EID stored in the database. It retrieves and returns the token and URL value to the respective plugin running on the hub, as shown in the following pseudo-code.

```
OnClientLookup(BadgeId)
{
    EID = LookupEIDBasedOnbadgeInfoBadgeId);
    Token, Url = LookupConnectionInfoInDatabase(EID);
    Return (Token, URL);
}
```

§

Document Number: 599309-1.0



4 Conclusion

The scalable Intel Unite® solution with the Intel Unite® App Plugin SDK provides a platform for system integrators and independent software vendors (ISV) on which they can integrate existing access management solutions. This enables developers to deliver seamless connectivity to users and support collaboration sessions in enterprise domains. This is one of the key values of the Intel Unite® solution—make meeting rooms intelligent.

§